Banner appropriate to article type will appear here in typeset article

Brachistochronous motion of a flat plate parallel to its surface immersed in a fluid

Shreyas Mandre†

Mathematics Institute, University of Warwick, Coventry UK CV4 7AL

(Received xx; revised xx; accepted xx)

We determine the globally minimum time T needed to translate a thin submerged flat plate a given distance parallel to its surface within a work budget. The Reynolds number for the flow is assumed to be large so that the drag on the plate arises from skin friction in a thin viscous boundary layer. The minimum is determined computationally using a steepest descent, where an adjoint formulation is used to compute the gradients. Because the equations governing fluid mechanics for this problem are nonlinear, multiple local minima could exist. Exploiting the quadratic nature of the objective function and the constraining differential equations, we derive and apply a "spectral condition" to show the converged local optimum to be a global one. The condition states that the optimum is global if the Hessian of the Lagrangian in the state variables constructed using the converged adjoint field is positive semi-definite at every instance. The globally optimum kinematics of the plate starts from rest with speed $\propto t^{1/4}$ and comes to rest with speed $\propto (T-t)^{1/4}$ as a function of time t. For distances much longer than the plate, the work-minimizing kinematics consists of an optimum startup, a constant-speed cruising, and an optimum stopping.

1. Introduction

Optimization over flow fields that satisfy equations governing fluid motion has many applications. While initially applied to computational aerodynamics (Mohammadi & Pironneau 2004), various situations ranging from sloshing of fluids in containers for transport (Ibrahim et al. 2001; Terashima & Yano 2001) to the transport of a passive tracer for mixing (Eggl & Schmid 2018), and from the flapping of a foil for propulsion and fluid energy conversion (Young et al. 2014; Quinn et al. 2015; Jones & Yamaleev 2015) to the optimal placement of an actuator (Passaggia & Ehrenstein 2013; Economon et al. 2015; Pasche et al. 2019) are all formulated as fluid mechanics problems coupled with optimization. For further industrial applications of computational fluid dynamical optimization, see Thévenin & Janiga (2008). Fluid mechanical optimization also has applications beyond industrial engineering. For example, animal body actuation for propulsion in a fluid medium seeks to minimize the energetic cost of aerial (Berman & Wang 2007; Pesavento & Wang 2009; Vincent et al. 2020) and aquatic locomotion (Pironneau & Katz 1974; Kern & Koumoutsakos 2006; Tam & Hosoi 2007; Michelin & Lauga 2010; Tam & Hosoi 2011; Michelin & Lauga 2011; Tam & Hosoi 2011; Eloy & Lauga 2012; Alben et al. 2013; Michelin & Lauga 2013; Was & Lauga 2014; Montenegro-Johnson & Lauga 2014; Maertens et al. 2017). Optimization is invoked

† Email address for correspondence: shreyas.mandre@warwick.ac.uk

in cardiovascular biomechanics (He *et al.* 1994; Marsden 2014) and sports biomechanics such as rowing (Labbé *et al.* 2019), where fluid dynamics is central to the mechanics. Optimization is also an important tool to study fundamental fluid dynamics. Fundamental bounds on fluid dynamics processes have arisen from the hypothesis that turbulence optimizes fluid mechanical transport (Doering & Constantin 1992, 1994; Nicodemus *et al.* 1997*a,c*; Kerswell 1998; Souza *et al.* 2020). And the perturbation that underlies the transition to turbulence bypassing a linear instability is also sought using fluid mechanical optimization (Pringle & Kerswell 2010; Pringle *et al.* 2012; Kerswell *et al.* 2014). Much more insight into fundamental and applied problems could be derived had it not been for the difficulty of solving steady and time-dependent Navier-Stokes equations coupled with optimization.

Powerful optimization technique have been developed in the low-Reynolds number limit where viscous fluid forces dominate over inertial ones (Pironneau & Katz 1974; Tam & Hosoi 2007, 2011; Eloy & Lauga 2012; Michelin & Lauga 2013; Was & Lauga 2014; Montenegro-Johnson & Lauga 2014). These techniques cleverly exploit the linearity and kinematic reversibility of the governing fluid equations at low Reynolds numbers to organize the optimization phase space (Shapere & Wilczek 1987; Avron et al. 2004). Furthermore, the linearity of the fluid dynamical equations also render many of the low-Reynolds number optimization problems convex, so the optimum is unique. The linearity and the timereversibility of the governing equations do not hold when the Reynolds number associated with the flow is finite or large, and consequently the low-Reynolds-number techniques do not apply. In this regime, fundamental results are few and far between. No choice other than computation by brute force exists for making progress on fluid mechanical optimization problems. Modern computer hardware does allow for retaining the infinite-dimensional nature of optimization space (Thévenin & Janiga 2008; Pringle & Kerswell 2010; Pringle et al. 2012; Eggl & Schmid 2018; Boujo et al. 2019; Pasche et al. 2019). Techniques based on the adjoint formulation that arise from using calculus of variations are used to derive gradients. Optimization is then carried out by iteratively modifying the optimization variables along the gradient, or a close variant thereof. However, the computational results of gradient-based methods from problems with nonlinear constraints have not been definitive because of the possibility of multiple local optima. An exhaustive computational search in the infinite-dimensional state space is impossible, and consequently whether the global optimum was found has remained unknown.

This article has two objectives. The first one is to pose the fluid mechanical brachistochrone problem and solve one of its instance. The problem asks the shortest time to move an object in a fluid a fixed distance within a limited work budget. The problem is inspired by the brachistochrone problem introduced by Johann Bernoulli, which is generally considered to have kick-started the calculus of variations (Goldstine 2012). Compared to other extensions of Bernoulli's original formulation (e.g. Camassa et al. 2008; Gurram et al. 2019), the motivation behind our formulation of the fluid mechanical brachistochrone differs. Ours is designed to epitomize high-Reynolds number kinematic optimization and highlight the essential difficulties introduced by fluid dynamic nonlinearities. The salient characteristics of solution to simple problems such as this one can be used as building blocks to rationalize kinematic optimization results in more complex problems such as biolocomotion. The second objective of this article is to demonstrate that the local optimum found by adjoint-based numerical algorithms is globally optimal. We present a computational test for this purpose. Such a test for fluid mechanical optimization problems in the high-Reynolds number case is constructed by exploiting the quadratic nature of the nonlinearity in the governing fluid equations. A positive conclusion on this test establishes that the computed local optimum also constitutes a bound on the objective function, and, therefore, must be global.

The solution to the fluid mechanical brachistochrone in its full generality depends on the

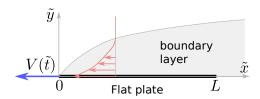


Figure 1: Schematic a flat plate moving through a fluid.

shape of the object. Here we seek to illustrate the essential features of the solution for a streamlined body, where hydrodynamic drag is caused predominantly by skin friction. With this in mind, we consider the case of a flat plate moving parallel to its surface. Non-trivial flow occurs in a thin boundary layer near the plate and in its wake, which is modeled by the Prandtl boundary layer equations. These equations retain the inertia of the fluid, thus violating linearity and kinematic reversibility. No convexity results are known for this case of the optimization problem, especially when the Reynolds number is large, and thus any computed local minimum need not be global.

The problem is equivalent to determining the profile of transient speed $V(\tilde{t})$ with time \tilde{t} of a flat plate of length L moving parallel to its surface a distance D in time T (see Figure 1) that minimizes the mechanical work \tilde{W} . The surrounding fluid of density ρ and viscosity μ (with $\nu = \mu/\rho$) is of infinite extent and initially static, and the flow is considered laminar. The plate is infinitesimal in its thickness and infinitely long in the third dimension so that the resulting flow is two-dimensional and confined to a thin layer close to the plate.

The dimensionless parameters $Re = \rho DL/(\mu T)$ and $\epsilon = D/L$ represent the Reynolds number and the target distance to be travelled relative to the plate length. We consider the regime for $Re \gg 1$ and arbitrary ϵ thereby retaining the essential nonlinearity in the governing equations. This is in contrast to the case of $\epsilon \ll 1$ considered by Mandre (2020), which eliminates the nonlinearity and, in return, facilitates an analytical solution. Here we use a gradient-descent method based on calculus of variations for numerical optimization, where an adjoint formulation is used to calculate the gradient. The details of the adjoint-based gradient descent and characterization of the optimum kinematics are presented in §3. We find that for $\epsilon \gg 1$, the minimum work \tilde{W}_{\min} needed for travel in fixed duration T, or equivalently the shortest time T_{\min} under a work-budget \tilde{W} , asymptotically approach

$$\tilde{W}_{\min} \approx 1.328 \sqrt{\frac{\mu \rho D^5 L}{T^3}}, \quad T_{\min} \approx 1.21 \left(\frac{\mu \rho D^5 L}{\tilde{W}^2}\right)^{1/3},$$
 (1.1)

The result in (1.1) also suffers from the possibility that the local minimum found is not a global one. To confirm its global nature, we derive sufficient condition for global optimality and apply it computationally. We start in §2 with the derivation of this condition, which applies to optimization of quadratic objectives constrained by quadratic partial differential equations. This addresses a major criticism of gradient-based optimization methods, not only for fluid mechanical optimization but also generally for quadratic programming problems. The condition uses the Lagrange dual formulation to derive a bound on the objective function that agrees with the calculated optimum. The condition is then used in §3 to demonstrate computationally that the optimum found for the brachistochrone problem is global.

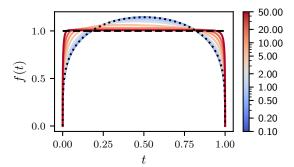


Figure 2: Optimal f(t) for different ϵ coded according to the color in the adjoining colorbar. Dotted curve shows $f_0(t)$ from (3.19a) and the dashed curve shows unity.

2. Spectral condition for global optimality

Consider a time-independent region Ω occupied by a fluid for a time $t \in [0, T]$. The objective is to find

$$W_{\min} = \min_{\boldsymbol{u}(\boldsymbol{x},t)} W[\boldsymbol{u}] \equiv \int_0^T \int_{\Omega} (q(\boldsymbol{u}) + l(\boldsymbol{u})) \, d\Omega \, dt$$
 (2.1a)

subject to
$$u_t + Q(u) + L(u) + C = 0,$$
 (2.1b)

for $\boldsymbol{x} \in \Omega$ and $t \in (0,T)$, where $q(\boldsymbol{u})$ and $Q(\boldsymbol{u})$ are quadratic, $l(\boldsymbol{u})$ and $L(\boldsymbol{u})$ are linear, and C is constant in \boldsymbol{u} and its spatial derivatives. In particular, assume that $q(\boldsymbol{u})$ and $Q(\boldsymbol{u})$ do not depent on \boldsymbol{u}_t (here subscript t denotes differentiation with respect to t). The optimization may be over the initial condition for \boldsymbol{u} (e.g. finding the minimal seed for transition to turbulence, see Pringle & Kerswell 2010; Pringle et al. 2012), the boundary condition for \boldsymbol{u} (e.g. kinematic optimization, see Eggl & Schmid 2018; Boujo et al. 2019; Mandre 2020), the forcing C (e.g. see Pasche et al. 2019) or any combination of the above.

The optimization proceeds by writing the Lagrangian

$$\mathcal{L}[\boldsymbol{u}, \boldsymbol{\alpha}] = \int_0^T \int_{\Omega} \left[q + l - \boldsymbol{\alpha} \cdot (\boldsymbol{u}_t + \boldsymbol{Q} + \boldsymbol{L} + \boldsymbol{C}) \right] d\Omega dt, \tag{2.2}$$

where $\alpha(x,t)$ is the adjoint field. Accounts of how to find the adjoint, the gradients $\delta \mathcal{L}/\delta u$, and descend along it, can be found elsewhere (e.g. He *et al.* 1994; Mohammadi & Pironneau 2004; Pringle & Kerswell 2010; Pringle *et al.* 2012; Passaggia & Ehrenstein 2013). Suppose this process converges to $u = u_*$, corresponding to $\alpha = \alpha_*$ and $\mathcal{W} = \mathcal{W}_*$.

To test if the converged state is a global minimum, we construct the Lagrange dual $\mathcal{D}[\alpha] = \inf_{u} \mathcal{L}[u, \alpha]$. The value of $\mathcal{D}[\alpha]$ for any α is a lower bound on $\mathcal{W}[u]$ for u that satisfies (2.1b) (Boyd & Vandenberghe 2004). The proof for (2.2) is as follows:

$$W[u] = \mathcal{L}[u, \alpha] \geqslant \mathcal{D}[\alpha], \tag{2.3}$$

where in the first equality, we use that u satisfies (2.1b), and in the following inequality we use the infimum property of \mathcal{D} .

For the spectral condition, we choose $\alpha = \alpha_*$ to evaluate the bound. To determine $\mathcal{D}[\alpha_*]$, we need to minimize $\mathcal{L}[u,\alpha_*]$ over all u, which is where the quadratic nature of the functionals is instrumental. Since both \mathcal{W} and (2.1b) are quadratic in u, the first variation conditions in u are linear in u and identical to the adjoint equations employed during the gradient descent. Thus, they are automatically satisfied by u_* . But the satisfaction of the first

variation condition does not guarantee that u_* is a minimizer. The total nonlinear variation of $\mathcal{H}[u,\alpha_*] = \mathcal{L}[u,\alpha_*] - \mathcal{L}[u_*,\alpha_*]$ determines whether u_* is the minimizer of $\mathcal{L}[u,\alpha_*]$. If the variation around the computed minimum can be proven to be positive semi-definite then the bounding property of the Lagrange dual implies that the minimum is global. However, proving the positive semi-definiteness of a general functional is difficult. Here because of the quadratic nature of the functional, its positive-semidefiniteness can be tested by solving a linear eigenvalue problem. This quadratic functional for the second variation of $\mathcal L$ is

$$\mathcal{H}[\boldsymbol{u}, \boldsymbol{\alpha}_*] = \int_0^T \int_{\Omega} (q - \boldsymbol{\alpha}_* \cdot \boldsymbol{Q}) d\Omega dt. \tag{2.4}$$

If $\mathcal{H}[u, \alpha_*]$ is positive semi-definite in u, then u_* is the minimizer of $\mathcal{L}[u, \alpha_*]$, and \mathcal{W}_* is its minimum. Instead, if $\mathcal{H}[u, \alpha_*]$ is not positive semi-definite in u then the minimum $D[\alpha_*]$ is $-\infty$. Mathematically,

$$\mathcal{D}[\alpha_*] = \begin{cases} W_* & \text{if } \mathcal{H}[u, \alpha_*] \geqslant 0 \text{ for all } u, \\ -\infty & \text{otherwise.} \end{cases}$$
 (2.5)

Since u_t does not appear in the integrand for \mathcal{H} , the second variation is positive semi-definite if and only if

$$\int_{\Omega} (q - \alpha_* \cdot \mathbf{Q}) \, d\Omega \geqslant 0 \text{ for all } \mathbf{u} \text{ and every } t.$$
 (2.6)

To summarize, if (2.6) is satisfied then W_* is a lower bound on W[u] which is attained at u_* and, therefore, the global minimum. Failure to satisfy (2.6) does not necessarily mean that u_* is not global but could imply a duality gap (Boyd & Vandenberghe 2004). Duality gap is defined as the smallest possible difference $W[u] - \mathcal{D}[\alpha]$ for u satisfying constraints (2.1b). The duality gap is non-negative by definition and measures the tightness of the bound offered by the Lagrange dual. The presence or absence of a duality gap for general optimization problems is difficult to predict a priori. However, satisfaction of the spectral condition demonstrates both the absence of a finite duality gap and the attainment of global minimum.

As an example, if (2.1b) represents the incompressible Navier-Stokes equations, then \boldsymbol{u} is the divergence-free velocity field, $\boldsymbol{Q} = \boldsymbol{u} \cdot \nabla \boldsymbol{u} + \nabla p$ represents the advection term, where ∇p ensures \boldsymbol{Q} is divergence-free, $\boldsymbol{L} = -\nu \nabla^2 \boldsymbol{u}$ represents the viscous term and \boldsymbol{C} the body force term. For objectives such as the dissipation rate, $q(\boldsymbol{u}) = |\nabla \boldsymbol{u}|^2$ and $l(\boldsymbol{u}) = 0$, the assumptions that the nonlinearities be quadratic and independent of \boldsymbol{u}_t are satisfied. The corresponding condition for global optimality is

$$\int_{\Omega} \left(|\nabla \boldsymbol{u}|^2 - \boldsymbol{\alpha}_* \cdot (\boldsymbol{u} \cdot \nabla) \boldsymbol{u} \right) d\Omega \geqslant 0, \tag{2.7}$$

over all divergence-free u, applied separately at each t. A condition equivalent to (2.7) was derived by Doering & Constantin (1994) in the context of the background method for turbulent transport. They named it the "spectral constraint" because it requires that the self-adjoint linear operator underlying the quadratic form, i.e. the Hessian of $\mathcal{L}[u, \alpha_*]$, have non-negative eigenvalues. The interpretation of the background method in terms of a Lagrange dual formulation was presented by Kerswell (1999), with which this derivation shares much similarity. Based on this nomenclature, we term (2.6) the spectral condition.

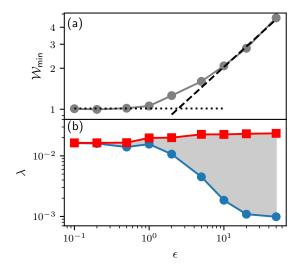


Figure 3: Minimum work for translating a flat plate and the verification of the corresponding spectral constraint. (a) W_{\min} as a function of ϵ . The dotted line shows $W_{0,\min} \approx 1.014$ from (3.19b) and the dashed line shows $0.664\epsilon^{1/2}$. (b) Minimum $\lambda_{\min} = \min_{t \in (0,1)} \lambda(t)$ (blue circles) and maximum $\lambda_{\max} = \max_{t \in (0,1)} \lambda(t)$ (red squares) of $\lambda(t)$. Thus, the region shaded grey shows the values taken by $\lambda(t)$ for the corresponding ϵ . By virtue of (3.18), the second variation (3.17) is given by $\lambda(\psi^2 + \psi_x^2 + \psi_y^2)$. Since the quantity in the angled brackets is positive definite, $\lambda(t)$ being positive for all t implies the second variation in (3.17) is also postive definite, and thus the spectral condition is satisfied.

3. Work-minimizing kinematics of a flat-plate

We now turn our attention to minimizing the work done to move a flat plate.

3.1. Mathematical formulation

In the limit $Re \gg 1$, the problem is formulated based on a thin viscous boundary layer that governs the drag. The fluid outside this layer, to leading order in Re, remains stationary as the plate moves. To model the flow in boundary layer, we use a coordinate system attached to the leading edge of the plate, as shown in Figure 1, and a reference frame attached to farfield stationary fluid. The coordinates \tilde{x} , \tilde{y} attached to the plate and the boundary layer flow velocity $(\tilde{u}(\tilde{x},\tilde{y},\tilde{t}),\tilde{v}(\tilde{x},\tilde{y},\tilde{t}))$ in a reference frame of the farfield fluid satisfy the Prandtl equations

$$\tilde{u}_{\tilde{t}} + (\tilde{u} + V)\tilde{u}_{\tilde{x}} + \tilde{v}\tilde{u}_{\tilde{y}} - v\tilde{u}_{\tilde{y}\tilde{y}} = 0, \tag{3.1a}$$

$$\tilde{u}_{\tilde{x}} + \tilde{v}_{\tilde{v}} = 0, \tag{3.1b}$$

where subscripts \tilde{x} , \tilde{y} and \tilde{t} denote partial differentiation with respect to that variable. The essential nonlinearity in fluid dynamic governing equations is due to the advection, which is retained in this formulation. Exploiting the reflection symmetry, we only consider the flow field for $\tilde{y} \geqslant 0$ and the drag on one face of the plate. These equations are subject to the

boundary conditions

$$\tilde{u}(0 \leqslant \tilde{x} \leqslant L, \tilde{y}, \tilde{t}) + V(t) = 0, \tag{3.2a}$$

$$\tilde{u}_{\tilde{y}}(\tilde{x} < 0 \text{ or } \tilde{x} > L, \tilde{y}, \tilde{t}) = 0,$$

$$(3.2b)$$

$$\tilde{u}(\tilde{x}, \tilde{y} \to \infty, \tilde{t}) = 0,$$
 (3.2c)

$$\tilde{u}(\tilde{x} \to -\infty, \tilde{y}, \tilde{t}) = 0,$$
 (3.2d)

$$\tilde{u}(\tilde{x}, \tilde{y}, \tilde{t} = 0) = 0. \tag{3.2e}$$

The drag force is given by $\tilde{f} = 2 \int_0^L \mu \tilde{u}_{\tilde{y}}(\tilde{x}, \tilde{y} = 0, \tilde{t}) d\tilde{x}$ and the net work done for the motion is

$$\tilde{\mathcal{W}} = \int_0^t V(t) \int_0^l 2\mu \tilde{u}_{\tilde{y}}(\tilde{x}, \tilde{y} = 0, \tilde{t}) d\tilde{x} d\tilde{t}. \tag{3.3}$$

The variables are rescaled as

$$\tilde{t} = Tt, \ \tilde{x} = Lx, \ \tilde{y} = \delta y, \ \tilde{u} = \frac{D}{T}u, \ \tilde{v} = \frac{D\delta}{TL}v,$$
(3.4)

where $\delta = \sqrt{vT}$ to yield the dimensionless form of the governing boundary layer equations as

$$\mathcal{M} \equiv u_t + \epsilon (u + f)u_x + \epsilon v u_v - u_{vv} = 0, \tag{3.5a}$$

$$C \equiv u_x + v_y = 0, (3.5b)$$

in the semi-infinite half-space $y \ge 0$ and

$$u|_{x \in P} = 0 + f(t) = u_y|_{x \notin P} = 0,$$
 (3.6a)

$$v|_{y=0} = u_y|_{y=\infty} = u|_{x=\pm\infty} = u|_{t=0} = 0,$$
 (3.6b)

where P = [0, 1] specifies the extent of the flat plate, $f(t) = (T/D)V(\tilde{t})$ is the dimensionless plate speed. Subscripts x, y and t on u and v denote partial derivatives.

The following notation will be also used

$$\langle \phi \rangle_{\gamma_1 \dots \gamma_m} \equiv \iiint \phi \, d\gamma_1 \dots d\gamma_m,$$
 (3.7)

where γ_i could be any of x, y or t. The limits of integration are [0,1] on t, $[0,\infty]$ on y and $[-\infty,\infty]$ on x. For example, $\langle \phi \rangle_{xy}$ is $\int_0^\infty \int_{-\infty}^\infty \phi \, \mathrm{d}x \mathrm{d}y$. For simplicity, $\langle \phi \rangle \equiv \langle \phi \rangle_{xyt}$.

The work done is $\tilde{W} = 2D^2L\sqrt{\mu\rho/T^3}$ W[f], where $W[f] = \langle f(t)u_y(x, y=0, t)\rangle_{xt}$. For (u, v) satisfying (3.5-3.6), the work done must appear as an increase in the kinetic energy of the fluid or be viscously dissipated, i.e.,

$$\mathcal{W}[f] = \hat{\mathcal{W}}[f] \equiv \left\langle \frac{1}{2} u^2 \Big|_{t=1} \right\rangle_{xy} + \left\langle u_y^2 \right\rangle, \tag{3.8}$$

which is necessarily positive.

The objective of the optimization is to minimize W[f] subject to $\mathcal{M} = C = 0$ in the fluid. The Lagrangians using W[f] and $\hat{W}[f]$ are

$$\mathcal{L} = \mathcal{W}[f] - \langle \alpha \mathcal{M} + \epsilon \beta C \rangle - \lambda \mathcal{D}, \quad \text{and}$$
 (3.9a)

$$\hat{\mathcal{L}} = \hat{\mathcal{W}}[f] - \langle \hat{\alpha} \mathcal{M} + \epsilon \beta \mathcal{C} \rangle - \lambda \mathcal{D}, \tag{3.9b}$$

respectively, where $\alpha(x, y, t)$, $\hat{\alpha}(x, y, t)$, $\beta(x, y, t)$ and λ are Lagrange multipliers, and

$$\mathcal{D} = \langle f \rangle_t - 1 \tag{3.10}$$

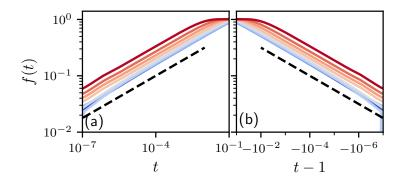


Figure 4: Optimal starting and stopping kinematics plotted on a logarithmic scale. (a) Starting kinematics. Color code identical to that in Figure 2. Dashed line shows $t^{1/4}$. (b) Stopping kinematics. Dashed line shows $(T-t)^{1/4}$.

is the constraint on the distance travelled by the plate. We also define $\hat{u} = u + f$, which is the *x*-component of the fluid velocity in the reference frame of the plate. Gradient descent is convenient using \mathcal{L} because in these variables the adjoint satisfies an equation similar to the u. On the other hand, the spectral condition is derived using $\hat{\mathcal{L}}$, which when expressed in \hat{u} reveals an eigenvalue problem with homogenous boundary conditions. By virtue of (3.8), the two formulations in \mathcal{L} and $\hat{\mathcal{L}}$ are equivalent, related by $\hat{\alpha} = \alpha + u$.

The multipliers α and β satisfy the condition that first variations of \mathcal{L} due to u and v vanish, i.e.,

$$\alpha_t + \epsilon(u + f)\alpha_x + \epsilon(v\alpha)_v + \epsilon\beta_x + \alpha_{vv} = 0, \tag{3.11a}$$

$$\beta_{y} = \alpha u_{y}, \tag{3.11b}$$

in y > 0 subject to the boundary conditions

$$\alpha|_{x \in P} = 0 - f(t) = \alpha_{y}|_{x \notin P} = 0 = 0,$$
 (3.12a)

$$\beta|_{y=\infty} = \alpha_y|_{y=\infty} = \alpha|_{x=\infty} = \alpha|_{t=1} = 0.$$
 (3.12b)

The first variation with respect to f given by

$$\frac{\delta \mathcal{L}}{\delta f} = \left\langle \left[u_y - \alpha_y \right]_{y=0} \right\rangle_x - \epsilon \langle \alpha u_x \rangle_{xy} - \lambda \tag{3.13}$$

must also vanish.

The optimization is carried out using gradient descent in f using (3.13) while solving (3.5), (3.6), (3.11) and (3.12) numerically as described in Appendix A. We find this procedure converges to $f = f_*$, $u = u_*$, $v = v_*$, $\alpha = \alpha_*$ and $\mathcal{W}[f] = \mathcal{W}_{\min}$, as $\delta \mathcal{L}/\delta f$ approaches 0. The converged profiles for f(t) are shown in Figure 2 and the corresponding \mathcal{W}_{\min} in 3(a).

3.2. Spectral condition

To prove that the computed minimum is global, we choose $\hat{\alpha} = \hat{\alpha}_* = \alpha_* + u_*$ and the Lagrange dual

$$\mathcal{D}[\hat{\alpha}] \equiv \min_{u, v, \beta, f} \hat{\mathcal{L}}.$$
 (3.14)

Because $\hat{\mathcal{L}}$ is quadratic in (u, v, β, f) , by virtue of Eqs. (3.11-3.12) (u_*, v_*, β_*, f_*) is a stationary point of $\hat{\mathcal{L}}$ in those variables, for which $\hat{\mathcal{L}} = W_{\min}$. It is the second variation

$$\mathcal{H}[\hat{\alpha}_*; u, v, f] = \mathcal{W}[f] - \epsilon \left\langle \hat{\alpha}_*((u+f)u_x + vu_y) \right\rangle \tag{3.15}$$

in (u, v, f) for (u, v) satisfying (3.5b) that determines whether (u_*, v_*, β_*, f_*) is a minimum of $\hat{\mathcal{L}}$. This leads to

$$W[f] \geqslant \mathcal{D}[\hat{\alpha}_*] = \begin{cases} W_{\min} & \text{if } \mathcal{H} \geqslant 0 \text{ for all } (u, v, f), \\ -\infty & \text{otherwise.} \end{cases}$$
(3.16)

The condition $\mathcal{H} \ge 0$ is satisfied if for each $t \in (0, 1)$

$$\Delta[u,v] = \left\langle \hat{u}_y^2 - \hat{\alpha}_* \epsilon (\hat{u}\hat{u}_x + v\hat{u}_y) \right\rangle_{xy} \geqslant 0, \tag{3.17}$$

for all (\hat{u}, v) satisfying (3.5*b*) and (3.6).

Equation (3.5b) implies a stream function ψ such that $\hat{u} = \psi_y$ and $v = -\psi_x$. Substituting this in (3.17) and integrating by parts yields the related optimization problem

$$\begin{split} \lambda(t) &= \min_{\psi} \Delta = \min_{\psi} \left\langle \psi_{yy}^2 + \epsilon \hat{\alpha}_{*x} \psi_y^2 + \epsilon \hat{\alpha}_{*y} \psi_x \psi_y \right\rangle_{xy}, \\ \text{subject to } \left\langle \psi^2 + \psi_x^2 + \psi_y^2 \right\rangle_{xy} &= 1 \end{split} \tag{3.18}$$

for each $t \in (0, 1)$. The solution of (3.18) implies $\Delta \ge \lambda(t) \left\langle \psi^2 + \psi_x^2 + \psi_y^2 \right\rangle_{xy}$ and hence the spectral constraint is satisfied if $\lambda(t) \ge 0$ for $t \in (0, 1)$. Here $\lambda(t)$ is determined numerically by constructing the generalized eigenvalue problem from the linear operators underlying the quadratic forms in (3.18), which is described in Appendix A. As shown in Figure 3(b), $\lambda(t)$ is positive for each t, thus proving that the local minimum found in §3.1 is a global one.

3.3. *Interpretation of the results*

As seen in Figures 2 and 3(a), the analytical solution by Mandre (2020) derived for $\epsilon \ll 1$,

$$f(t) = f_0(t) = Ct^{1/4}(1-t)^{1/4}$$
 and (3.19a)

$$W_{\min} = W_{0 \min} \approx 1.014,$$
 (3.19b)

where $C \approx 1.62$, approximates the solution for finite $\epsilon \leqslant 0.5$. As ϵ increases beyond, the optimal f(t) departs from $f_0(t)$ while \mathcal{W}_{\min} rises above $\mathcal{W}_{0,\min}$. In particular, f(t) starts from f(0) = 0 and ends at f(1) = 0 but flattens out in the middle. For $\epsilon \gtrsim 5$, f(t) approaches unity, except at the start and the end. In other words, the optimum kinematics to cover a distance $D \gg L$ in time T is to cruise at the average speed $U \approx D/T$, except to start and stop. For $\epsilon \gg 1$, \mathcal{W}_{\min} is also observed to rise $\propto \epsilon^{1/2}$.

The following dimensional argument rationalizes these observations. The drag according to Blasius (1907) for a flat plate moving at steady speed U is given by $0.664\sqrt{\mu\rho U^3L}$, and consequently, the work done to move the plate is $\tilde{W}_{\infty} = 0.664T\sqrt{\mu\rho U^5L}$. Consider covering the distance D = UT in two stages of duration aT and (1-a)T moving with speeds $U_1 = bU/a$ and $U_2 = (1-b)U/(1-a)$, respectively, for constants a and b between 0 and 1. When $\epsilon \gg 1$, steady state is reached much faster than the duration of each segment, and the modified kinematics approximately incurs the work

$$0.664T\sqrt{\mu\rho U^5L} \left(\frac{b^{5/2}}{a^{3/2}} + \frac{(1-b)^{5/2}}{(1-a)^{3/2}} \right). \tag{3.20}$$

This work is minimized when b = a, or $U_1 = U_2 = U$. In other words, the penalty

incurred in the work done when traveling fast outweighs the benefits accrued when traveling slower, explaining why the optimum avoids modulation of the speed. Converting \tilde{W}_{∞} to a dimensionless form yields $W_{\min} \approx 0.664 \epsilon^{1/2}$ for $\epsilon \gg 1$, agreeing up to the leading order with the results of the computations as shown in Figure 3(a). Accounting for the two sides of the plate leads to (1.1).

It is readily seen why the optimal profile avoids an impulsive start and stop. For $t \ll 1$ (and $1-t \ll 1$) owing to the development of the viscous boundary layer, the unsteady inertia u_t and shear viscosity u_{yy} in (3.5) dominate, while advection $\epsilon(u+f)u_x+\epsilon vu_y$ is negligible. Therefore, in the first variation condition (3.13), the dominant balance is between u_y and α_y . For an impulsive start, the initial shear stress profile on the plate, $u_y|_{y=0} \approx f(0)/\sqrt{\pi t}$ due to the growth of the boundary layer thickness proportional to \sqrt{t} . The adjoint dynamics, due to their backwards evolution in time, does not "know" about the impulsive start, and therefore cannot generate an α_y that matches this asymptotic behaviour. This behaviour can be explicitly observed in the analytical solution for $\epsilon \ll 1$ (Mandre 2020), which carries over to finite ϵ . Therefore, for small t, one can always reduce the work done by eliminating the impulsive start (and analogously an impulsive stop).

We also find that for finite ϵ the optimal starting and stopping dynamics behave proportional to $t^{1/4}$ and $(1-t)^{1/4}$, respectively. This is observed in the numerical solution for over four orders of magnitude in t, as shown in Figure 4. The reason is analogous to that in the analytical solution for vanishing ϵ in (3.19). Near the starting and stopping time, the advection is negligible and the optimal kinematics are governed by the viscous diffusion of momentum within the fluid, just as is the case when $\epsilon \ll 1$ (Mandre 2020), which causes this behavior. To see this more clearly, consider the approximations of (3.5 α) and (3.11 α) for small t,

$$u_t - u_{yy} \approx 0, \tag{3.21a}$$

$$\alpha_t + \alpha_{yy} \approx 0, \tag{3.21b}$$

driven by the boundary conditions $u|_{y=0} = -f(t)$ and $\alpha|_{y=0} = f(t)$. The approximate gradient for small t is dominated by

$$\frac{\delta \mathcal{L}}{\delta f} \approx \left\langle \left[u_y - \alpha_y \right]_{y=0} \right\rangle_x. \tag{3.22}$$

The first term in this expression is the part of the variation arising from a change in f(t), while the second term arises from the resulting variation in the shear force on the plate. Because x derivatives drop out of this approximation, the solution to (3.21) is uniform in x, and the integral in x can be dropped. Elimination of an impulsive start implies a power-law behaviour for f at small t, say $f(t) \approx at^n$ for $0 < t < \hat{t}$, where $\hat{t} \gg t$ is a time until which the approximation remains valid. The Dirichlet-to-Neumann map for the heat equation (3.21) then implies

$$u_y|_{y=0} \approx -\int_0^t \frac{ans^{n-1}}{\sqrt{\pi(t-s)}} ds = -\frac{ant^{n-1/2}}{\sqrt{\pi}} \int_0^1 \frac{w^{n-1}}{\sqrt{1-w}} dw,$$
 (3.23a)

$$\alpha_y|_{y=0} \approx -\int_t^{\hat{t}} \frac{ans^{n-1}}{\sqrt{\pi(s-t)}} ds = -\frac{ant^{n-1/2}}{\sqrt{\pi}} \int_{t/\hat{t}}^1 \frac{1}{w^{n+1/2}\sqrt{1-w}} dw,$$
 (3.23b)

where the second half of the equation is derived by using the transformation w = s/t for (3.23*a*) and w = t/s for (3.23*b*). Substituting in (3.22) and using $t/\hat{t} \approx 0$ yields

$$\frac{\delta \mathcal{L}}{\delta f} \approx \frac{ant^{n-1/2}}{\sqrt{\pi}} \int_0^1 \frac{1}{\sqrt{1-w}} \left(\frac{1}{w^{n+1/2}} - w^{n-1} \right) dw. \tag{3.24}$$

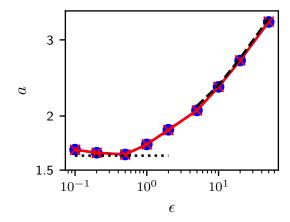


Figure 5: The coefficient a in the asymptotic power-law dependence $f(t) \sim at^{1/4}$ for $t \ll 1$ (blue circles) and $f(t) \sim a(1-t)^{1/4}$ for $1-t \ll 1$ (red crosses). The coefficients are obtained by determining the best-fit coefficient in the range 0.5 < f(t) < 0.3. The dotted line shows C = 1.62, which is the asymptotic value for $\epsilon \ll 1$, according to (3.19). The dashed curve shows the result for the asymptotic limit $\epsilon \gg 1$ from (3.29).

For this leading order estimate of the gradient to vanish, the integrand must vanish, which yields n = 1/4. In other words, the variations arising from perturbing the plate speed and those arising from the resulting perturbation in shear stress both scale as $t^{n-1/2}$ for plate speed $\propto t^n$. The coefficient of proportionality is calculated as the integral in (3.24). It is necessary that the coefficient vanishes for the variation to be zero, which happens to leading order for n = 1/4.

Equations (3.21-3.22) are invariant under the transformation where u and α are exchanged, $f \to -f$, and $t \to 1-t$. Thus, the transformed version of the derivation above also predicts the dependence proportional $(1-t)^{1/4}$ for f(t) near t=1. Furthermore, the invariance described above and asymptotic independence to departures from the power-law (which enable setting $t/\hat{t} \to 0$ in (3.23b)) implies that even the constant of proportionality, a, is equal for the starting and stopping kinematics. In other words, $f(t) \sim at^{1/4}$ near t=0 and $f(t) \sim a(1-t)^{1/4}$ near t=1 with the same value for the coefficient a. This is readily observed in the analytical solution for the case $\epsilon \ll 1$ from (3.19), and is numerically verified in Figure 5 for all ϵ . Thus, the optimal starting and stopping kinematics are asymptotically identical for all ϵ .

Finally, we observe that for $\epsilon\gg 1$, the starting and stopping dynamics as a function of ϵt are independent of ϵ , as seen in Figure 6. (Here ϵt is the ratio of the dimensional distance covered when travelling at speed D/T to the dimensional plate length.) For $\epsilon\geqslant 5$, these optimal starting and stopping dynamics approach successively closer to limiting curves. These limiting curves denote the work-minimizing kinematics for the flat plate to attain a constant cruising speed from rest and to stop from the cruising motion, respectively. These starting and stopping kinematics do not depend separately on the total distance travelled D or the time taken T, but depend only on the cruising speed. For the purpose of determining the optimal start-up and stopping kinematics, we non-dimensionalize the target cruising speed to unity. The governing equations to determine these kinematics are identical to the ones developed in §3.1 with the following exceptions. The variables t and t are rescaled as t and t are now over the semi-infinite time interval). The distance travelled condition t are placed by

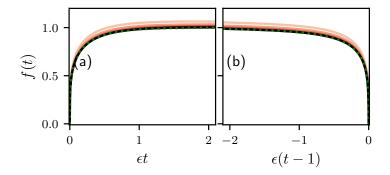


Figure 6: Optimal starting and stopping kinematics. (a) The start-up dynamics of optimal kinematics for ϵ =5, 10, 20 and 50 (same color code as in Figure 2) plotted against ϵt . Solid black curve shows the optimal starting kinematics and the overlapping dotted green curve the empirical fit in (3.27). (b) Same as (a) but for stopping kinematics.

the unit target cruising speed

$$\mathcal{D}' = \lim_{\tau \to \infty} \frac{1}{\tau} \int_0^{\tau} f_{\text{start}}(t') dt' - 1 = 0.$$
 (3.25)

An additional constraint that the final velocity profile approaches the Blasius steady-state profile $u_s(x, y, t)$ with $u_s(x \in P, y = 0, t) = -1$ is added. Imposing a target final state for u implies that the condition for starting the backwards time-integration of α must be determined as part of the solution. This condition is trivially determined to be the steady solution of (3.11) with $u = u_s$, $u(x \in P, y = 0, t) = -1$ and $\alpha(x \in P, y = 0, t) = 1$. The numerical procedure described in Appendix A then yields the optimum start-up kinematics.

For the optimum stopping kinematics, the time variable t' is shifted so that the final time is zero. The initial state for u is u_s , and the final state is unknown. Therefore, $\alpha = 0$ at t' = 0 holds. The distance travelled condition is replaced by

$$\mathcal{D}'' = \lim_{\tau \to \infty} \frac{1}{(-\tau)} \int_{-\tau}^{0} f_{\text{stop}}(t') dt' - 1 = 0.$$
 (3.26)

Following the numerical procedure then yields the optimal stopping kinematics. Figure 6 shows that the profiles for finite but large ϵ converge to the optimal starting and stopping kinematics. An empirical but convenient fit

$$f_{\text{start}}(t') = \left(1 - e^{-At'}\right)^{1/4}, \quad f_{\text{stop}}(t') = \left(1 - e^{Bt'^m}\right)^{1/(4m)},$$
 (3.27)

with $A \approx 2.62$, $B \approx 2.06$ and $m \approx 0.70$ approximates the computed starting and stopping dynamics with correct asymptotic behavior and an error with an L^1 norm of <1%.

A composite expression for the optimal kinematics for $\epsilon \gg 1$ can now be constructed using f_{start} and f_{stop} . Because $f_{\text{start}} \leqslant 1$, the distance travelled by the plate always lags behind one moving with cruising speed. Indeed, $\int_0^\infty (f(t')-1) \, \mathrm{d}t' \approx -0.14$, implying in dimensional terms that by the time steady cruising at a speed U_c is reached, the optimal kinematics lags a distance $0.14L \times (U_cT/D)$ behind. Similarly, an additional distance of $0.43L \times (U_cT/D)$ is lost when stopping. Thus, the total distance travelled in time T is $U_cT(1-0.57/\epsilon)$. Equating this distance to D yields $U_c = (D/T)/(1-0.57/\epsilon)$. The corresponding composite expression

for f(t) is

$$f(t) \approx \frac{f_{\text{start}}(\epsilon t) + f_{\text{stop}}(\epsilon (t-1)) - 1}{1 - (0.57/\epsilon)}.$$
 (3.28)

Near t = 0 and t = 1, respectively, this composite expression approaches

$$f(t) \sim \frac{(A\epsilon t)^{1/4}}{1 - (0.57/\epsilon)}$$
 and $f(t) \sim [\epsilon(1-t)]^{1/4} \frac{B^{1/(4m)}}{1 - (0.57/\epsilon)}$, (3.29)

which agrees with the computed solutions for large but finite ϵ , as shown in Figure 5. The equality of the asymptotic startup and stopping kinematics in (3.29) implies $A \approx B^{1/m}$, which is satisfied approximately to about 8%.

Finally, we test the validity of the Prandtl boundary layer approximation, which neglects the $\nu \tilde{u}_{\tilde{\chi}\tilde{\chi}}$ term from the Navier-Stokes equations. The size of this term depends on the boundary layer thickness δ , which in turn depends on the asymptotic regime in ϵ . So long as the boundary layer is thinner than L, the boundary layer approximation applies far from the edges of the plate. In a region of length $\ell \propto \sqrt{\nu t}$ from the edges, the boundary layer approximation fails. The contribution of this region to the drag force on the plate scales as μU (where U=D/T), whereas the drag on the rest of the plate scales as $\mu UL/\delta$, which is a factor $O(L/\delta)$ larger. Thus, from both these sources the boundary layer approximation commits an error of $O(\delta/L)$.

For $\epsilon \ll 1$, the boundary layer thickness $\delta \propto \sqrt{\nu t}$, which grows no thicker than $\sqrt{\nu T}$. Thus in this regime, the condition for validity of the approximation is $\delta \ll L$, which is independent of the Reynolds number. Identical conclusion was reached by Mandre (2020) in a more general case. For $\epsilon \gg 1$, the boundary layer grows to a maximum thickness that scales as $\delta \propto \sqrt{\nu L/U}$, and the error in the boundary layer approximation scales as $\delta/L = O(Re^{-1/2})$. Thus in this regime, the condition for validity of the approximation is $Re \gg 1$.

4. Discussion and conclusion

We have characterized the fastest motion of a flat plate moving parallel to its surface a fixed distance within a work budget. The salient results are as follows. The optimum velocity of the plate starts from rest as $\tilde{t}^{1/4}$ and comes to a complete stop as $(T - \tilde{t})^{1/4}$. When the distance travelled is large compared to the plate length, the optimum kinematics consists of an optimum start-up, followed by a uniform cruising and an optimum stopping. In this case, the minimum time for displacement is given by (1.1). The spectral condition is used to prove that the computed local minimum is a global one.

These results, in essence, apply to motion of streamlined bodies such as airfoils where the drag arises from skin friction and can be used for open-loop programming of underwater robotics. The state-of-the-art approach in controlling underwater actuators uses a parameterization of the hydrodynamic forces (McMillan *et al.* 1995; Yuh & West 2001; Sivčev *et al.* 2018), thus eliminating salient features of the optimum kinematics governed by the boundary layer growth. The solution can also be used as a test for more sophisticated computational implementations of fluid mechanical optimization.

The implication of the spectral condition goes beyond the solution of the brachistochrone. The derivation of the spectral condition is inspired by elements of the upper-bound theory for Navier-Stokes equations to bound properties of turbulence (Hopf 1940; Doering & Constantin 1992, 1994; Constantin & Doering 1995; Nicodemus *et al.* 1997*b*). The theory seeks upper bounds on properties of turbulent flow, e.g., the dissipation rate. If the bounding analysis is posed in terms of an optimization framework, with the Navier-Stokes equations as

constraints, the Lagrange dual can be used to derive the bound (Kerswell 1999). Analogous to the presentation in §2, the spectral constraint naturally follows on the Lagrange multiplier.

In this article, the principles from the upper-bound theory are modified and applied to computational optimization of fluid flow. Such optimization employs the adjoint formulation for efficient implementation of gradient descent but suffers from the uncertainty of being trapped in a local minimum. By leveraging the similarity between the adjoint-based gradient descent and the upper-bound theory, we have presented the spectral condition to address this difficulty. The biggest drawback of applying the spectral condition is that when it fails, it gives no indication of the underlying reason. The failure could be because the local optimum is not a global one or because of a duality gap. More work is needed to be able to distinguish between these possibilities. When the condition succeeds, as it did for the solution presented here, the possibility of the global optimum being different from the one found is eliminated. The spectral condition computationally amounts to an additional (possibly generalized) eigenvalue problem per time-step of the converged local optimum. Compared to the iterations for gradient descent the computational effort for testing the spectral condition is marginal.

For the spectral condition, the domain Ω is assumed to not vary with t. This means that for problems with deforming boundaries, e.g., sloshing (Ibrahim et~al.~2001; Terashima & Yano 2001), shape (Mohammadi & Pironneau 2004; Brandenburg et~al.~2009; Mohammadi & Pironneau 2010) and kinematic (Kern & Koumoutsakos 2006; Gazzola et~al.~2012; van Rees et~al.~2015; Maertens et~al.~2017) optimization problems, the variable domain needs to be mapped to a fixed reference domain (Brandenburg et~al.~2009). When this transformation maintains the quadratic nature of the Navier-Stokes equations, the spectral condition remains applicable. The coordinates used for the flat-plate brachistochrone considered in §3 illustrate such a transformation.

The spectral condition can also be used in optimization problems constrained by other quadratic partial differential equations, e.g., the Foppl-von Karman equations for deformation of flat plates (Jones & Mahadevan 2015), the Kortewg-de Vries equation for waves (Dalphin & Barros 2018), the Kuramoto-Sivashinsky (Gomes *et al.* 2016) for reacting flows, and partial differential equations used for image processing (Aubert & Kornprobst 2006).

From a fundamental perspective, the fluid mechanical brachistochrone is a prototypical example of fluid mechanical optimization, in the same way as the brachistochrone problem is for calculus of variations. In this way, the significance of the solution we have presented surpasses these applications.

Acknowledgements. The author is grateful to the Geophysical Fluid Dynamics Summer School at the Woods Hole Oceanographic Institution, where part of this work was performed. Computational resources were provided by the University of Warwick Scientific Computing Research Technology Platform.

Funding. This research received no specific grant from any funding agency, commercial or not-for-profit sectors.

Declaration of interests. The authors report no conflict of interest.

Author ORCID. S. Mandre, https://orcid.org/0000-0002-1525-8325

Appendix A

The elimination of the highest x derivatives in the Navier-Stokes equations made by the boundary layer approximation causes a loss of regularity in the imposition of the spectral condition. A term $\sigma \langle v_x^2 \rangle$, with $\sigma \ll 1$, is added numerically to \mathcal{W} and $\hat{\mathcal{W}}$ to restore this regularity. We use $\sigma = 10^{-2}$. We use a computational domain $-3 \leqslant x \leqslant 3$ and $0 \leqslant y \leqslant 8$. Smaller values of σ and larger domains do not change the results presented here.

Numerical solution and gradient descent

Equations (3.5) are discretized on a fixed non-uniform grid in t, y and x, such that grid points are clustered closer to t=0 and 1, y=0 and x=0 and 1. (A number of different clustering schemes were tested to verify the 2-digit accuracy in the numerical results.) The partial differential equations (3.5) were discretized using first-order upwind finite differences – the term $(u+f)u_x$ was treated explicitly, while vu_y and u_{yy} were treated implicitly in time. The adjoint equations (3.11) were discretized to be the numerical adjoints of the discretization of (3.5). A two-level checkpointing scheme (Griewank & Walther 2000) is used to generate u and v needed to integrate the adjoint variables backwards in t. This procedure ensures that for any discretized f(t), the numerical solution satisfies the discretized versions of (3.5), (3.6), (3.11) and (3.12), and the first variation $\delta \mathcal{L}/\delta f$ from (3.13) can be calculated. The optimization in f is achieved using gradient descent by starting from an initial guess $f^0(t) = 1$, and iteratively updating it as $f^{n+1}(t) = f^n(t) + s(\delta \mathcal{L}/\delta f)$, for a fixed small number $s \approx 10^{-3}$. The multiplier λ in (3.13) is chosen so that $\mathcal{D}=0$ is satisfied by f^{n+1} .

Numerical verification of the spectral constraint

The solution of (3.18) is the smallest eigenvalue of the generalized eigenvalue problem $\mathcal{A}\psi = \lambda \mathcal{B}\psi$ where

$$\mathcal{A}\psi \equiv \psi_{yyyy} + \sigma\psi_{xxxx} - \epsilon \left[(\hat{\alpha}_{*y}\psi_y)_y + \frac{(\hat{\alpha}_{*x}\psi_x)_y + (\hat{\alpha}_{*x}\psi_y)_x}{2} \right] \tag{A 1a}$$

$$\mathcal{B}\psi \equiv \psi - \psi_{xx} - \psi_{yy}.\tag{A 1b}$$

The boundary condition u = 0 as $x \to \pm \infty$ needs closer examination, because this implies $\hat{u} = f \neq 0$ there, which needs to be solved as part of the eigenvalue problem. Noting that u = 0 is equivalent to $\hat{u}_x = u_x = 0$, the eigenvalue problem is solved with the latter boundary condition. The value of f can then be read off from the solution. As before, these operators are programmed as sparse matrices based on the finite-different discretization. An implicitly restarted Lanczos algorithm for symmetric matrices from the ARPACK library (Lehoucq et al. 1998) in shift-invert mode is then used to find the smallest eigenvalue.

REFERENCES

Alben, S., Miller, L. A. & Peng, J. 2013 Efficient kinematics for jet-propelled swimming. *Journal of Fluid Mechanics* **733**, 100–133.

Aubert, Gilles & Kornprobst, Pierre 2006 Mathematical problems in image processing: partial differential equations and the calculus of variations, , vol. 147. Springer Science & Business Media.

Avron, J. E., Gat, O. & Kenneth, O. 2004 Optimal swimming at low reynolds numbers. *Phys. Rev. Lett.* 93 (18), 186001.

Berman, G. J. & Wang, Z. J. 2007 Energy-minimizing kinematics in hovering insect flight. *Journal of Fluid Mechanics* **582**, 153–168.

BLASIUS, HEINRICH 1907 Grenzschichten in Flüssigkeiten mit kleiner Reibung. Druck von BG Teubner.

Boujo, E., Fani, A. & Gallaire, F. 2019 Second-order sensitivity in the cylinder wake: Optimal spanwise-periodic wall actuation and wall deformation. *Physical Review Fluids* **4** (5).

BOYD, STEPHEN & VANDENBERGHE, LIEVEN 2004 Convex optimization. Cambridge university press.

Brandenburg, Christian, Lindemann, Florian, Ulbrich, Michael & Ulbrich, Stefan 2009 A continuous adjoint approach to shape optimization for navier stokes flow. In *Optimal control of coupled systems of partial differential equations*, pp. 35–56. Springer.

Camassa, Roberto, McLaughlin, Richard M., Moore, Matthew N.J. & Vaidya, Ashwin 2008 Brachistochrones in potential flow and the connection to darwin's theorem. *Physics Letters A* **372** (45), 6742–6749.

Constantin, Peter & Doering, Charles R. 1995 Variational bounds on energy dissipation in incompressible flows. II. channel flow. *Physical Review E* **51** (4), 3192–3198.

- Dalphin, Jeremy & Barros, Ricardo 2018 Optimal shape of an underwater moving bottom generating surface waves ruled by a forced Korteweg-de Vries equation. *Journal of Optimization Theory and Applications* **180** (2), 574–607.
- Doering, C. R. & Constantin, P. 1992 Energy dissipation in shear driven turbulence. *Phys. Rev. Lett.* **69** (11), 1648–1651.
- DOERING, C. R. & CONSTANTIN, P. 1994 Variational bounds on energy dissipation in incompressible flows: Shear flow. *Phys. Rev. E* **49** (5), 4087–4099.
- ECONOMON, T. D., PALACIOS, F. & ALONSO, J. J. 2015 Unsteady continuous adjoint approach for aerodynamic design on dynamic meshes. *AIAA J.* **53** (9), 2437–2453.
- Eggl, M. F. & Schmid, P. J. 2018 A gradient-based framework for maximizing mixing in binary fluids. *J. Comput. Phys.* **368**, 131–153.
- ELOY, C. & LAUGA, E. 2012 Kinematics of the most efficient cilium. Physical Review Letters 109 (3).
- GAZZOLA, M., VAN REES, W. M. & KOUMOUTSAKOS, P. 2012 C-start: optimal start of larval fish. *Journal of Fluid Mechanics* **698**. 5–18.
- GOLDSTINE, HERMAN HEINE 2012 A History of the Calculus of Variations from the 17th through the 19th Century, , vol. 5. Springer Science & Business Media.
- Gomes, Susana N., Papageorgiou, Demetrios T. & Pavliotis, Grigorios A. 2016 Stabilizing non-trivial solutions of the generalized Kuramoto–Sivashinsky equation using feedback and optimal control. *IMA Journal of Applied Mathematics* **82** (1), 158–194.
- GRIEWANK, A. & WALTHER, A. 2000 Algorithm 799: revolve: an implementation of checkpointing for the reverse or adjoint mode of computational differentiation. *ACM Transactions on Mathematical Software* **26** (1), 19–45.
- Gurram, Srikanth Sarma, Raja, Sharan, Mahapatra, Pallab Sinha & Panchagnula, Mahesh V. 2019 On the brachistochrone of a fluid-filled cylinder **865**, 775–789.
- He, Beichang, Ghattas, Omar, Antaki, James & Dennis, Tammy 1994 Shape optimization of Navier-Stokes flows with application to optimal design of artificial heart components. In 5th Symposium on Multidisciplinary Analysis and Optimization. American Institute of Aeronautics and Astronautics.
- Hopf, Eberhard 1940 Ein allgemeiner endlichkeitssatz der hydrodynamik. *Mathematische Annalen* **117** (1), 764–775.
- IBRAHIM, R. A., PILIPCHUK, V. N. & IKEDA, T. 2001 Recent advances in liquid sloshing dynamics. *App. Mech. Rev.* **54**.
- Jones, G W & Mahadevan, L 2015 Optimal control of plates using incompatible strains. *Nonlinearity* **28** (9), 3153–3174.
- Jones, M. & Yamaleev, N. K. 2015 Adjoint-based optimization of three-dimensional flapping-wing flows. *AIAA Journal* **53** (4), 934–947.
- Kern, S. & Koumoutsakos, P. 2006 Simulations of optimized anguilliform swimming. *Journal of Experimental Biology* **209** (24), 4841–4857.
- Kerswell, R. R. 1998 Unification of variational principles for turbulent shear flows: the background method of doering-constantin and the mean-fluctuation formulation of howard-busse. *Physica D: Nonlinear Phenomena* **121** (1-2), 175–192.
- Kerswell, R. R. 1999 Variational principle for the navier-stokes equations. Phys. Rev. E 59 (5), 5482.
- Kerswell, R R, Pringle, C C T & Willis, A P 2014 An optimization approach for analysing nonlinear stability with transition to turbulence in fluids as an exemplar. *Rep. Prog. Phys.* 77 (8), 085901.
- Labbé, R., Boucher, J-P., Clanet, C. & Benzaquen, M. 2019 Physics of rowing oars. New J. Phys. 21 (9), 093050.
- Lehoucq, Richard B, Sorensen, Danny C & Yang, Chao 1998 *ARPACK users' guide: solution of large-scale eigenvalue problems with implicitly restarted Arnoldi methods.* SIAM.
- MAERTENS, AUDREY P., GAO, AMY & TRIANTAFYLLOU, MICHAEL S. 2017 Optimal undulatory swimming for a single fish-like body and for a pair of interacting swimmers. *J. Fluid Mech.* **813**, 301–345.
- Mandre, S. 2020 Work-minimizing kinematics for small displacement of an infinitely long cylinder. *J. Fluid Mech.* **893**, R4.
- MARSDEN, A. L. 2014 Optimization in cardiovascular modeling. Ann. Rev. Fluid Mech. 46 (1), 519-546.
- McMillan, Scott, Orin, David E & McGhee, Robert B 1995 Efficient dynamic simulation of an underwater vehicle with a robotic manipulator. *IEEE Transactions on Systems, Man, and Cybernetics* **25** (8), 1194–1206.
- Michelin, S. & Lauga, E. 2010 Efficiency optimization and symmetry-breaking in a model of ciliary locomotion. *Physics of Fluids* **22** (11), 111901.

- MICHELIN, S. & LAUGA, E. 2011 Optimal feeding is optimal swimming for all Péclet numbers. *Physics of Fluids* **23** (10), 101901.
- Michelin, S. & Lauga, E. 2013 Unsteady feeding and optimal strokes of model ciliates. *Journal of Fluid Mechanics* **715**, 1–31.
- Mohammadi, Bijan & Pironneau, Olivier 2004 Shape optimization in fluid mechanics. *Annual Review of Fluid Mechanics* **36** (1), 255–279.
- Mohammadi, Bijan & Pironneau, Olivier 2010 Applied shape optimization for fluids. Oxford university press.
- MONTENEGRO-JOHNSON, T. D. & LAUGA, E. 2014 Optimal swimming of a sheet. Physical Review E 89 (6).
- NICODEMUS, R., GROSSMANN, S. & HOLTHAUS, M. 1997a Improved variational principle for bounds on energy dissipation in turbulent shear flow. *Physica D: Nonlinear Phenomena* **101** (1-2), 178–190.
- NICODEMUS, ROLF, GROSSMANN, SIEGFRIED & HOLTHAUS, MARTIN 1997b Improved variational principle for bounds on energy dissipation in turbulent shear flow. *Physica D: Nonlinear Phenomena* **101** (1-2), 178–190.
- NICODEMUS, R., GROSSMANN, S. & HOLTHAUS, M. 1997c Variational bound on energy dissipation in plane couette flow. *Phys. Rev. E* **56** (6), 6774–6786.
- Pasche, Simon, Avellan, François & Gallaire, François 2019 Optimal control of part load vortex rope in francis turbines. *Journal of Fluids Engineering* **141** (8).
- Passaggia, P-Y & Ehrenstein, U 2013 Adjoint based optimization and control of a separated boundary-layer flow. *Eur. J. Mech. B/Fluids* **41**, 169–177.
- Pesavento, U. & Wang, Z. J. 2009 Flapping Wing Flight Can Save Aerodynamic Power Compared to Steady Flight. *Physical Review Letters* **103** (11).
- PIRONNEAU, O. & KATZ, D. F. 1974 Optimal swimming of flagellated micro-organisms. *Journal of Fluid Mechanics* **66** (2), 391–415.
- Pringle, Chris C. T. & Kerswell, Rich R. 2010 Using nonlinear transient growth to construct the minimal seed for shear flow turbulence. *Phys. Rev. Lett.* **105** (15).
- Pringle, Chris C. T., Willis, Ashley P. & Kerswell, Rich R. 2012 Minimal seeds for shear flow turbulence: using nonlinear transient growth to touch the edge of chaos. *J. Fluid Mech.* **702**, 415–443.
- Quinn, D. B., Lauder, G. V. & Smits, A. J. 2015 Maximizing the efficiency of a flexible propulsor using experimental optimization. *Journal of Fluid Mechanics* **767**, 430–448.
- SHAPERE, A. & WILCZEK, F. 1987 Self-propulsion at low reynolds number. Phys. Rev. Lett. 58 (20), 2051.
- Sivčev, Satja, Coleman, Joseph, Omerdić, Edin, Dooly, Gerard & Toal, Daniel 2018 Underwater manipulators: A review. *Ocean Engineering* **163**, 431–450.
- Souza, Andre N., Tobasco, Ian & Doering, Charles R. 2020 Wall-to-wall optimal transport in two dimensions. *Journal of Fluid Mechanics* **889**.
- Tam, D. & Hosoi, A. E. 2007 Optimal Stroke Patterns for Purcell's Three-Link Swimmer. *Physical Review Letters* **98** (6).
- Tam, D. & Hosoi, A. E. 2011 Optimal feeding and swimming gaits of biflagellated organisms. *Proceedings of the National Academy of Sciences* **108** (3), 1001–1006.
- Terashima, K. & Yano, K. 2001 Sloshing analysis and suppression control of tilting-type automatic pouring machine. *Control Eng. Pract.* **9** (6), 607–620.
- Thévenin, Dominique & Janiga, Gábor 2008 Optimization and computational fluid dynamics. Springer Science & Business Media.
- VAN REES, W. M., GAZZOLA, M. & KOUMOUTSAKOS, P. 2015 Optimal morphokinematics for undulatory swimmers at intermediate Reynolds numbers. *Journal of Fluid Mechanics* **775**, 178–188.
- VINCENT, LIONEL, LIU, YUCEN & KANSO, EVA 2020 Shape optimization of tumbling wings. *Journal of Fluid Mechanics* **889**.
- Was, L. & Lauga, E. 2014 Optimal propulsive flapping in Stokes flows. *Bioinspiration & biomimetics* **9** (1), 016001.
- Young, J., Lai, J. C. S. & Platzer, M. F. 2014 A review of progress and challenges in flapping foil power generation. *Progress in Aerospace Sciences* **67**, 2–28.
- Yuh, J. & West, M. 2001 Underwater robotics. Advanced Robotics 15 (5), 609-639.